# SHERPA Z40P212





# TECHNICAL DATA

**SHERPA Z40 P212** 

Motor

Manufacturer Honda Type GX690

Capacity 16/22 KW/Hp
Revolutions per minute 3600 rpm
Adjusted amount of revolutions 3000 rpm

Number of cylinders 2

Cooling Air cooled
Fuel Petrol (Euro95)

Fuel tank capacity 15 l

Drive system Hydrostatic through 4 hydraulic wheel motors

**Speed** 0-8 (proportional) km/h\*

**Capacity data** 

Breakout force 726 kg

Tractive force 580 kg\*

Hydraulic drive- and working system 42/190 l/bar

Hydraulic tank capacity 42 l

Tires

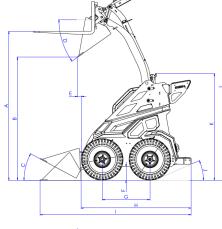
Standard 20x11.00-8 - Trac profile tires

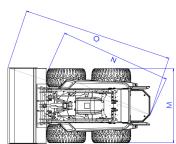
**Brakes** 

Braking system Hydrostatic through 4 hydraulic

wheel motors

**Steering** Skid steering





### Dimensions in mm on standard tyres

A Max. height pallet forks	2051	J Rear angle	23,5°
B Max. dump height	1700	K Height machine	1495
C Angle bucket low	28º	L Total max height	2590
D Bucket angle when dumping	35⁰	M Width narrow tires	860
E Length from front wheel to bucket when dumping	50	M Width wide tires	1140
F Ground clearance	188	N Turning radius	1664
G Wheelbase	657	O Turning radius with bucket(76cm)	2208
H Length machine (folded footplate)	1519(1345)		



I Length machine with bucket



2075

# TECHNICAL DATA **SHERPA Z40 P212**

**Electrical system** 

Voltage 12 V

45 Ah Battery capacity

Max. Dimensions (L mm x B mm x H mm, without bucket):

Standard 1519 x 1140 x 1495

816 kg (with standard tires) Kerb weight

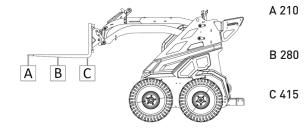
# Tipping loads (kg)\* Pallet forks low\*\*

A 300 B 436

C 800 Α B

- \* Including driver 75kg
- \*\* Consider a safety factor of 30%

## Pallet forks high\*\*



# **SHERPA Z40 P212**

The SHERA Z40 is 114 centimetres wide and strong enough to carry out all heavy tasks for you. This powerhouse is equiped with the exceptionally strong and reliable 22 hp Honda GX690. No job is too big for this machine!

More information? Call us +31 412 61 33 44

Canadabaan 14 | 5388 RT Nistelrode | www.sherpaminiloaders.com



